# **ULTRA LOW CAPACITANCE MULTI-LINE STEERING DIODE ARRAY**



### DESCRIPTION

The MMAD1108 is a low distortion steering diode. This device is intended for use in high frequency analog or digital data I/O ports for protection against Electrostatic Discharge (ESD) and Electrical Fast Transients (EFT). The MMAD1108 is connected between rail-to-rail voltage bus or rail-to-ground for clamping and diverting overvoltage transients for the protection of sensitive network interface circuits.

This device provides low capacitance, which insures signal integrity up to 900MHz, while complete isolation between adjacent diodes keeps cross-talk to a minimum. The MMAD1108 is available in a SO-16 package and meets the IEC 61000-4-2, IEC 61000-4-4 and IEC 61000-4-5 requirements.

## **FEATURES**

- Compatible with IEC 61000-4-2 (ESD): Air 15kV, Contact 8kV
- Compatible with IEC 61000-4-4 (EFT): 40A 5/50ns
- Compatible with IEC 61000-4-5 (Surge): 12A, 8/20μs Level 1(Line-Gnd) & Level 2(Line-Line)
- 500 Milliwatt Continuous Power Dissipation
- · Monolithic Design
- ESD Protection > 25 kilovolts
- Protects up to 8 I/O Lines
- Working Voltage > 50 Volts
- Low Leakage Current < 0.1μA
- Ultra Low Capacitance: 5pF per Diode
- · RoHS Compliant
- REACH Compliant

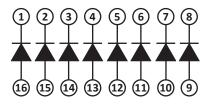
## **MECHANICAL CHARACTERISTICS**

- Molded JEDEC SO-16 Package
- Approximate Weight: 0.15 grams
- Lead-Free Pure-Tin Plating (Annealed)
- Solder Reflow Temperature:
  - Pure-Tin Sn, 100: 260-270°C
- 16mm Tape and Reel Per EIA Standard 481
- Flammability Rating UL 94V-0

#### APPLICATIONS

- High Frequency Data Lines
- RS-232 & RS-422 Interface Networks
- Ethernet 10/100 Base T
- Computer I/O Ports

# PIN CONFIGURATION

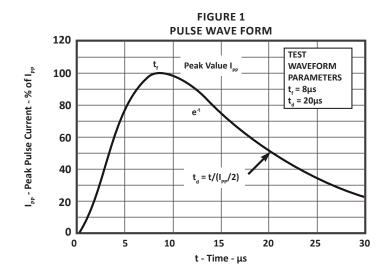


**8 LINES OF PROTECTION** 

# TYPICAL DEVICE CHARACTERISTICS

MAXIMUM RATINGS @ 25°C Unless Otherwise Specified						
PARAMETER SYMBOL VALUE						
Continuous Power Dissipation	P <sub>PK</sub>	500	Milliwatts			
Continuous Forward Current (Single Diode)	I <sub>P</sub>	400	mA			
Repetitive Peak Forward Current @ tp = 5μs, F = 50kHz	I <sub>FRM</sub>	700	mA			
Operating Temperature	T <sub>A</sub>	-55 to 150	°C			
Storage Temperature	T <sub>stg</sub>	-55 to 150	°C			

ELECTRICAL CHARACTERISTICS PER LINE @ 25°C Unless Otherwise Specified								
PART NUMBER	REPETITIVE PEAK REVERSE VOLTAGE @ 10µA	PEAK FORWARD FO REVERSE PEAK PULSE VO VOLTAGE CURRENT		MAXIMUM REVERSE LEAKAGE CURRENT V <sub>RRM</sub> @ 40V	MAXIMUM CAPACITANCE (Per Diode)  @4V, 1MHz			
	V <sub>RRM</sub> VOLTS	I <sub>FM</sub> AMPS	V <sub>F</sub> VOLTS	I <sub>R</sub> μΑ	C <sub>j</sub> pF			
MMAD1108	50	12	1.2	0.1	5			



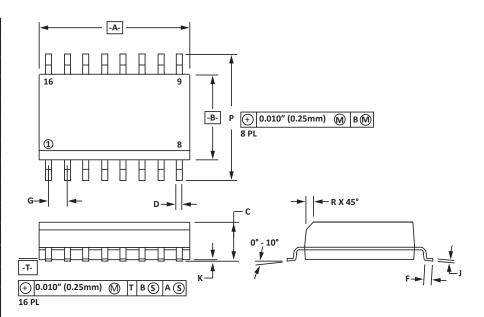


# **SO-16 PACKAGE INFORMATION**

OUTLINE DIMENSIONS							
DIM	MILLIN	1ETERS	INCHES				
	MIN	MAX	MIN	MAX			
А	9.80	10.00	0.386	0.393			
В	3.80	4.00	0.150	0.157			
С	1.35	1.75	0.054	0.068			
D	0.35	0.49	0.014	0.019			
F	0.40	1.25	0.016	0.049			
G	1.27 BSC		0.05 BSC				
J	0.18	0.25	0.007	0.009			
К	0.10	0.25	0.004	0.008			
Р	5.80	6.20	0.229	0.244			
R	0.25	0.50	0.010	0.019			

### **NOTES**

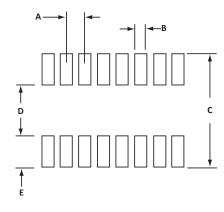
- 1. -T- = Seating plane and datum surface.
- 2. Dimensions "A" and "B" are datum.
- 3. Dimensions "A" and "B" do not include mold protrusion.
- 4. Maximum mold protrusion is 0.015" (0.380mm) per side.
- 5. Dimensioning and tolerances per ANSI Y14.5M, 1982.
- 6. Dimensions are exclusive of mold flash and metal burrs.



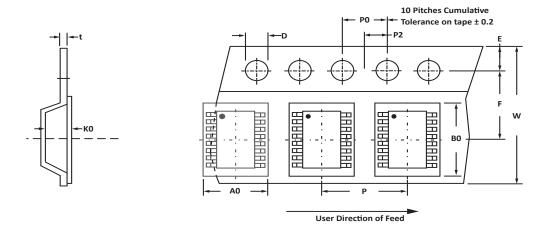
PAD LAYOUT DIMENSIONS							
DIM	MILLIN	1ETERS	INCHES				
	MIN MAX		MIN	MAX			
Α	1.14	1.40	0.045	0.055			
В	0.64	0.89	0.025	0.035			
С	6.22	-	0.245	-			
D	3.94	4.17	0.155	0.165			
Е	1.02	1.27	0.040	0.050			

# NOTES

1. Controlling dimension: inches.



# **TAPE AND REEL**



SPECIFICATIONS												
REEL DIA.	TAPE WIDTH	A0	В0	КО	D	E	F	W	P0	P2	Р	tmax
178mm (7")	16mm	6.50 ± 0.10	10.30 ± 0.10	2.10 ± 0.10	1.50 ± 0.10	1.75 ± 0.10	3.50 ± 0.05	16.00 ± 0.30	4.00 ± 0.12	2.00 ± 0.10	4.00 ± 0.10	0.25

## NOTES

- 1. Dimensions are in millimeters.
- 2. Surface mount product is taped and reeled in accordance with EIA-481.
- 3. Suffix T7 = 7" Reel 1,000 pieces per 16mm tape.
- 4. Suffix T13 = 13" Reel 2,500 pieces per 16mm tape.
- 5. Bulk product shipped in tubes of 48 pieces per tube.
- 6. Marking on Part part number, date code, logo and pin one defined by dot on top of package.

Package outline per document number 06007.R3 1/11.

ORDERING INFORMATION							
BASE PART NUMBER LEADFREE SUFFIX TAPE SUFFIX QTY/REEL REEL SIZE TU							
MMAD1108	-LF	-T7	1,000	7"	48		
MMAD1108	-LF	-T13	2,500	13"	48		
This device is only available in a Lead-Free configuration.							

05144.R10 9/12 Page 4 <u>www.protekdevices.com</u>



## COMPANY INFORMATION

#### **COMPANY PROFILE**

In business more than 20 years, ProTek Devices™ is a privately-held company located in Tempe, Arizona, that offers a product line of transient voltage suppressors (TVS); avalanche breakdown diodes; steering diode TVS arrays and other surge suppressor component products. These TVS devices protect electronic systems from the effects of lightning, electrostatic discharge (ESD), nuclear electromagnetic pulses (NEMP), inductive switching and EMI / RFI. ProTek Devices also offers high performance interface and linear products that include analog switches; multiplexers; LED drivers; audio control ICs; RF and related high frequency products. The analog devices work in a host of consumer; industrial; automotive and other applications.

### **CONTACT US**

### **Corporate Headquarters**

2929 South Fair Lane Tempe, Arizona 85282 USA

# By Telephone

General: 602-431-8101

Sales: & Marketing: 602-414-5109 Customer Service: 602-414-5114

Product Technical Support: 602-414-5107

#### By Fax

General: 602-431-2288

#### By E-mail:

Sales: sales@protekdevices.com

Customer Service: <a href="mailto:service@protekdevices.com">service@protekdevices.com</a> Technical Support: <a href="mailto:support@protekdevices.com">support@protekdevices.com</a>

# ProTek Devices (Asia Pacific) Pte. Ltd.

8 Ubi Road 2, #06-19

Zervex

Singapore - 408538 Tel: +65-67488312 Fax: +65-67488313

#### Web

www.protekdevices.com

COPYRIGHT © ProTek Devices 2000 - This literature is subject to all applicable copyright laws and is not for resale in any manner.

SPECIFICATIONS: ProTek reserves the right to change the electrical and or mechanical characteristics described herein without notice

DESIGN CHANGES: ProTek reserves the right to discontinue product lines without notice and that the final judgement concerning selection and specifications is the buyer's and that in furnishing engineering and technical assistance. ProTek assumes no responsibility with respect to the selection or specifications of such products. ProTek makes no warranty, representation or guarantee regarding the suitability of its products for any particular purpose, nor does ProTek assume any liability arising out of the application or use of any product or circuit and specifically disclaims any and all liability without limitation special, consequential or incidental damages.

LIFE SUPPORT POLICY: ProTek Devices products are not authorized for use in life support systems without written consent from the factory.