## **SIEMENS**

Product data sheet 3RU1126-4BB0



OVERLOAD RELAY,14...20 A, 1NO+1NC, SIZE S0, CLASS 10, FOR CONTACTOR MOUNTING

General technical details:			
product brand name		SIRIUS	
product designation		thermal overload relay	
Protection class IP / on the front		IP20	
Insulation voltage / with degree of pollution 3 / rated value	V	690	
Installation altitude / at a height over sea level / maximum	m	2,000	
Ambient temperature			
during operating	°C	-20 +70	
during storage	°C	-55 +80	
during transport	°C	-55 +80	
Relative humidity / during operating phase / maximum	%	100	
Resistance against shock		8g / 10 ms	
Impulse voltage resistance / rated value	kV	6	
Active power loss / total / typical	W	6	
Item designation			
<ul> <li>according to DIN 40719 extendable after IEC 204-2 / according to IEC 750</li> </ul>		F	
according to DIN EN 61346-2		F	
Operating current / of the fuse link / rated value	Α	50	
Trip class		CLASS 10	

	_	
Type of assignement		2
type of protection		DMT 98 ATEX G 001
Size of overload relay		S0
Size of the contactor / can be combined / company-specific		S0
Protection against electrical shock		finger-safe
Main circuit:		
Number of poles / for main current circuit		3
Operating voltage / at AC-3 / rated value		
• maximum	V	690
Service power / at AC-3		
• at 400 V	kW	7.5
Adjustable response current		
of the current-dependent overload release	Α	14 20
Auxiliary circuit:		
Contact reliability / of the auxiliary contacts		acceptability for PLC control (17 V, 5 mA)
Number of NC contacts		1
Number of NO contacts		1
Number of change-over switches		0
Operating current / of the auxiliary contacts / at AC-15		
• at 24 V	Α	3
• at 110 V	Α	3
• at 120 V	Α	3
• at 125 V	Α	3
• at 230 V	Α	2
• at 400 V	Α	1
Operating current / of the auxiliary contacts / at DC-13		
• at 24 V	Α	1
• at 110 V	Α	0.22
• at 125 V	Α	0.22
• at 220 V	А	0.11
Short-circuit:		
Design of the fuse link / for short-circuit protection of the auxiliary switch / required		fuse gL/gG: 6 A, quick: 10 A
Installation/mounting/dimensions:		
Built in orientation		with vertical mounting surface +/-135° rotatable, with vertical mounting surface +/- 45° tiltable to the front and back
Type of mounting		direct mounting

Height	mm	97
Width	mm	45
Depth	mm	96
Distance, to be maintained, to the ranks assembly		
• upwards	mm	0
• downwards	mm	0
• forwards	mm	0
• backwards	mm	0
• sidewards	mm	0
Distance, to be maintained, to earthed part		
• upwards	mm	0
• downwards	mm	0
• forwards	mm	0
• backwards	mm	0
• sidewards	mm	6
Distance, to be maintained, conductive elements		
• upwards	mm	0
• downwards	mm	0
• forwards	mm	0
• backwards	mm	0
• sidewards	mm	6

Connection type:	
Product function	
• removable terminal for auxiliary and control circuit	No
Design of the electrical connection	
for main current circuit	screw-type terminals
<ul> <li>for auxiliary and control current circuit</li> </ul>	screw-type terminals
Type of the connectable conductor cross-section	
• for main contacts	
• solid	2x (1 2.5 mm²), 2x (2.5 10 mm²)
• finely stranded	
<ul> <li>with conductor end processing</li> </ul>	2x (1 2.5 mm²), 2x (2.5 6 mm²), 1x 10 mm²
for auxiliary contacts	
• solid	2x (0.5 1.5 mm²), 2x (0.75 2.5 mm²)
• finely stranded	
<ul> <li>with conductor end processing</li> </ul>	2x (0.5 1.5 mm²), 2x (0.75 2.5 mm²)
• for AWG conductors	
• for main contacts	2x (16 12), 2x (14 8)
for auxiliary contacts	2x (20 16), 2x (18 14)

Conductor cross section that can be connected		
• for main contacts		
• solid	mm²	1 10
• stranded wire		
<ul> <li>with conductor end processing</li> </ul>	mm²	1 10
• for auxiliary contact		
• solid	mm²	0.5 2.5
• stranded wire		
<ul> <li>with conductor end processing</li> </ul>	mm²	0.5 2.5
AWG number / as coded connectable conductor cross-section		
• for main contacts / minimum		16
for auxiliary contact		20 14

Certificates/approvals:				
Verification of s	suitability			CSA / UL / CC / GL / LRS / BV / DNV / RMRS / RINA / PRS / ABS
Varification of s	suitability / ATEX			Yes
General Produ	General Product Approval For use in hazardous locations		Test Certificates	
(K)	ROSTEST	DEKRA EXAM,	Manufacture	o <u>r</u>



DMT

## **Shipping Approval**













**Shipping Approval** 

other



Manufacturer

## **Further information:**

Information- and Downloadcenter (Catalogs, Brochures,...)

http://www.siemens.com/industrial-controls/catalogs

Industry Mall (Online ordering system)

http://www.siemens.com/industrial-controls/mall

**CAx-Online-Generator** 

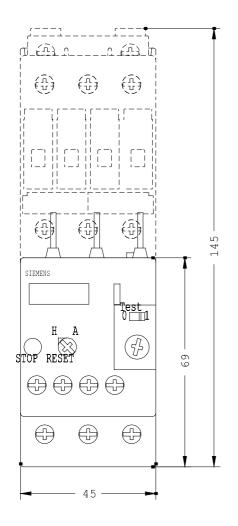
http://www.siemens.com/cax

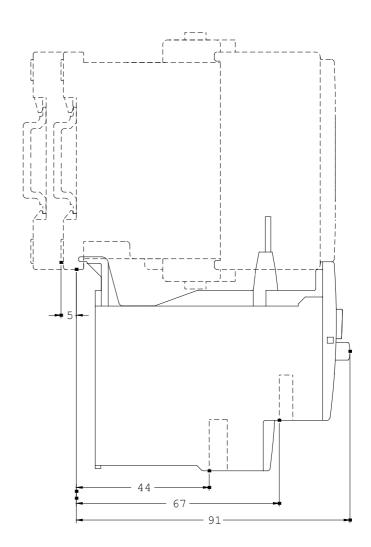
Service&Support (Manuals, Certificates, Characteristics, FAQs,...)

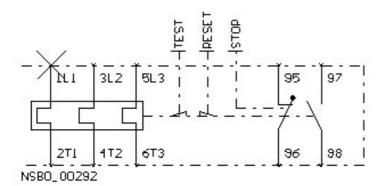
http://support.automation.siemens.com/WW/view/en/3RU1126-4BB0/all

Image database (product images, 2D dimension drawings, 3D models, device circuit diagrams, ...)

 $\underline{\text{http://www.automation.siemens.com/bilddb/cax\_en.aspx?mlfb=3RU1126-4BB0}$ 







last change: Mar 5, 2012